

TEN BAGGER SILO SYSTEM

1-888-SPECMIX

KEEP GOING. KEEP MOVING. KEEP WORKING.



Large Capacity Silo for High Production

The SPEC MIX® Ten Bagger silo is ideal for the largest projects where high production at the mixing station is not a luxury—it is a necessity to meet the project's scope. With up to a 10-bulk-bag capacity, this silo feeds the largest crews for a longer period of time, yet its simple and compact design makes it easy to use on the tightest jobsite. With the SPEC MIX system, every raw material is factory preblended, packaged in heavy-duty bulk bags and dispensed into the Ten Bagger silo on site. There is no sand to shovel or pallets of bags to lift, break and discard. If the project requires masonry mortar, grout, concrete, shotcrete or stucco, the Ten Bagger system will produce the product quickly and consistently to increase profits while decreasing a contractor's labor and product liability.

MINIMIZING LABOR. INCREASING
PRODUCTIVITY. IMPROVING JOBSITE
EFFICIENCY. GAINING QUALITY
ASSURANCE AND CONTROL. CUTTING
WASTE. OPTIMIZING WORKSPACE.
DECREASING LIABILITY. WORKING
SMARTER, NOT HARDER—THAT'S
THE OBJECTIVE!



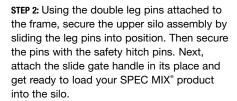
OPERATING AND SAFETY INSTRUCTIONS

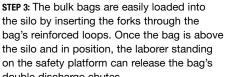


A DOUBLE BATCH OF MATERIAL IS MADE IN 5 MINUTES OR LESS WITHOUT STRAINING THE LABORERS OR COMPROMISING THE INTEGRITY OF THE MIX. NO ELECTRICITY OR PRESSURIZED WATER SOURCE IS NEEDED FOR THE TEN BAGGER, JUST A STANDARD MECHANICAL BATCH MIXER. THE SILO IS TRANSPORTABLE. AS THE JOB PROGRESSES, THE CREW AND TEN BAGGER MIXING STATION FOLLOW. THIS IS HOW IT WORKS:



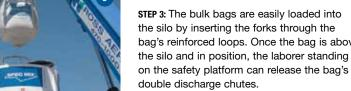
STEP 1: To erect the Ten Bagger on site, make sure the ground is dry, level and compacted. With a 26 foot, 4,500 lb. capacity standard forklift, insert the forks of the lift into the Ten Bagger's fork pockets and raise the unit to the desired height. Four heights are available.





STEP 4: After the silo is loaded with up to 10 3,000 lb. bulk bags, place the batch mixer beneath the cone under the silo's boot. If needed, trim the length of the boot to the top of the mixer. To make product, add the desired amount of water to the mixer and pull back the silo handle to dispense the amount of material needed to achieve the preferred consistency. Any size batch can be made. Let the product mix four to five minutes to ensure complete hydration of all materials for optimal



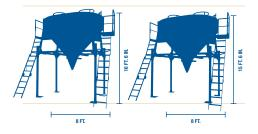


workability and board life.

STEP 5: The Ten Bagger is easily relocated on site to position your mixing station as close as possible to the work, maximizing jobsite efficiency. With the silo legs pinned in the up or down position, insert the forks of the lift into the silo's fork pockets. Then, raise the silo and place the Ten Bagger in the preferred location. Make sure the forklift is equipped to safely transport the silo and that the new terrain is dry, level and stable. Always secure all leg pins and safety pins!

HIGH SETTING

LOW SETTING



SPECIFICATIONS

FOOTPRINT WEIGHT EMPTY WEIGHT FULL SHIPPING HEIGHT JOB SITE HEIGHTS

8 FT. X 11 FT. 3.210 LB. UP TO 30,000 LB. 8 FT. 4 IN. COLLAPSED LOW SETTING: 15 FT. 6 IN. HIGH SETTING: 16 FT. 6 IN.

FORKLIFT REQUIREMENTS

4,500 LB. 26 FT. DOUBLE STAGE LIFT (or) TELESCOPIC LIFT

FOR MORE INFORMATION

CONTACT SPEC MIX, INC. 1-888-773-2649

FOR MORE SPECIFIC INFORMATION, AND TO SEE A SILO VIDEO DEMO VISIT US ONLINE AT WWW.SPECMIX.COM

VISIT WWW.SPECMIX.COM TO VIEW SILO DEMONSTRATION VIDEO.